### 2101 W. 18TH ST. | CLEVELAND, OH 44113

# **Project Description**

THE PROJECT INCLUDES THE CONSTRUCTION OF A SINGLE FAMILY RESIDENCE WITH A DETACHED 3-CAR GARAGE, BOTH OF WOOD FRAMED CONSTRUCTION. THE HOUSE HAS A BASEMENT AND THREE STORIES ABOVE GRADE. IT IS CLAD IN BRICK AND EIFS AND FEATURES A GABLED ROOF. BETWEEN THE GARAGE AND HOUSE IS A COURTYARD PATIO.

## **Project Team**

W DED

BUILDER:
BERGES LLC

2030 W. 19TH STREET CLEVELAND, OH 44113 216.276.3816 BERGESLLC.COM

CIVIL ENGINEER: RIVERSTONE CO.

3800 LAKESIDE AVE E CLEVELAND, OH 44114 216.491.2000 RIVERSTONESURVEY.COM ARCHITECT:
HORTON HARPER ARCHITECTS

812 HURON ROAD E., STE. 305
CLEVELAND, OH 44115
216.600.9028
HORTONHARPER.COM
STRUCTURAL ENGINEER:

I.A. LEWIN & ASSOCIATES, INC.

4110 MAYFIELD RD, SUITE B SOUTH EUCLID, OH 44121 216.291.3131 LEWINGANDASSOCIATES.COM

## **Project Data**

NOTE: ALL CONSTRUCTION SHALL MEET CURRENT ENTERPRISE GREEN COMMUNITY STANDARDS FOR CITY OF CLEVELAND TAX ABATEMENT.

1. BUILDING CODES: RESIDENT

RESIDENTIAL CODE OF OHIO-2019
NATIONAL ELECTRICAL CODE
NATIONAL PLUMBING CODE
OHIO MECHANICAL CODE

2. USE SINGLE FAMILY RESIDENTIAL

3. FIRE PROTECTION 5B UNPROTECTE

FIRE RESISTANCE RATINGS: EXTERIOR WALLS WITH

< 5'-0" FIRE SEPARATION DISTANCE = 1 HOUR

4. AREA

- DRAWING

- ELEVATION

- EXPANSION JOINT

ELEV - ELEVATOR

ELEC - ELECTRIC/AL

- EXTERIOR INSULATION & FINISH SYS.

**TOTAL ABOVE GRADE: 3,822 SF** 

 BASEMENT SF
 1ST FP SF
 2ND FP SF
 3RD FP SF

 1561 SF
 1473 SF
 1317 SF
 1032 SF

- LONG LEG HORIZONTAL

LLV - LONG LEG VERTICAL

L.P. - LOW POINT

LT - LIGHT

ARCHITECTURAL ABBREVIATIONS

ACT	- ACOUSTIC TILE	EWC	- ELECTRIC WATER COOLER	MAS	- MASONRY	STD	- STANDARD	
A.F.F.	- ABOVE FINISHED FLOOR	EXIST.	- EXISTING	MAX	- MAXIMUM	STL	- STEEL	
ALT	- ALTERNATE	EXP	- EXPANSION	MECH.	- MECHANICAL	STRUCT.	- STRUCTURAL/STRUCTURE	DETAIL NO
ALUM	- ALUMINUM	EXT	- EXTERIOR	MFR	- MANUFACTURER	SUSP	- SUSPENDED	
APPROX.	- APPROXIMATE/LY	FD	- FLOOR DRAIN	MH	- MANHOLE	T/	- TOP OF	
ARCH.	- ARCHITECT/ARCHITECTURAL	FE	- FIRE EXTINGUISHER	MIC	- MICROWAVE	T.B.D.	- TO BE DETERMINED	A0.00 A0.00
AWB	- AIR & WATER BARRIER	FIN	- FINISH	MIN.	- MINIMUM	TERR.	- TERRAZZO	
BLDG	- BUILDING	FLR	- FLOOR	MISC.	- MISCELLANEOUS	THRESH.	- THRESHOLD	SHEET CUT ———
BLK	- BLOCK	FDN	- FOUNDATION	MO	- MASONRY OPENING	TYP.	- TYPICAL	\/
B.M.	- BENCH MARK	FPHB	- FROST PROOF HOSE BIBB	MR	- MOISTURE RESISTANT	UNO	- UNLESS NOTED OTHERWISE	<b>\</b>
BM	- BEAM	FR	- FIRE RATED	MTL	- METAL	VCT	- VINYL COMPOSITION TILE	SEC LETTER
BN	- BULLNOSE	FTG	- FOOTING	N.I.C.	- NOT IN CONTRACT	VERT	- VERTICAL	<b>1</b> 0 \
BP	- BENT PLATE	FURR	- FURRING	NO.	- NUMBER	V.I.F.	- VERIFY IN FIELD	A0.00
B/	- BOTTOM OF	FVC	- FIRE VALVE CABINET	NTS	- NOT TO SCALE	wc	- WATER CLOSET	
BTM	- BOTTOM	GA.	- GAUGE	OA	- OVERALL	WD	- WOOD	└── SHEET CUT
CAB	- CABINET	GALV.	- GALVANIZED	ОС	- ON CENTER	WP	- WORK POINT, WOOD POST	
C.B.	- CATCH BASIN	GC	- GENERAL CONTRACTOR	OD	- OUTSIDE DIAMETER	WT	- WEIGHT	<b>–</b>
CEM	- CEMENT	GEN.	- GENERAL	ОН	- OVERHEAD	WAP	- WALL ACCESS PANEL	ELEVATION —
CJ	- CONTROL JOINT	GFRC	- GLASS FIBER REINFORCED CONC.	OPP	- OPPOSITE	WWF	- WELDED WIRE FABRIC	
CL	- CENTER LINE	GFRG	- GLASS FIBER REINFORCED GYPSUM	PR	- PAIR			4 1/2
CLR	- CLEAR	GL	- GLASS/GLAZING	PC	- PRE-CAST			A0.00
CLG	- CEILING	G.S.	- GRAVEL STOP	PL	- PLATE		MATERIAL LEGEND	A <sup>k</sup> O <sub>2</sub>
CM	- CONSTRUCTION MANAGER	GYP. BD.	- GYPSUM BOARD	PLAM	- PLASTIC LAMINATE		IVIA I ENIAL LEGEND	└─ SHEET DRAWN
CMT	- CERAMIC MOSAIC TILE	H.B.	- HOSE BIBB	PLUMB.	- PLUMBING/PLUMBER			
CMU	- CONCRETE MASONRY UNIT	HC	- HANDI-CAP	PLYWD	- PLYWOOD		EARTH	EXISTING COLUMN ———
COL	- COLUMN	HDW	- HARDWARE	POL	- POLISHED		EARTH	BUBBLE
CONC.	- CONCRETE	HDWD	- HARDWOOD	PRE. FIN	PREFINISHED		ODAVEL ELL	$\langle B \rangle$
CONSTR.	- CONSTRUCTION	HM	- HOLLOW METAL	PROJ	- PROJECTED/PROJECTION		GRAVEL FILL	
CONT.	- CONTINUOUS	HORIZ	- HORIZONTAL	P.S.	- PARAPET STEP		No. of the Control of	(1)
CONTR.	- CONTRACTOR	H.P.	- HIGH POINT	P.T.	- PRESSURE TREATED		STUCCO/EIFS	
CRS	- COURSE	HR	- HOUR	PTD	- PAINTED		[ <u>h_addrawl_mt]</u>	COLUMN BUBBLE
CT	- CERAMIC TILE	HTG	- HEATING	R	- RADIUS		CONCRETE	
CNTR	- COUNTER	HYD	- HYDRANT	RAD	- RADIUS		CONORETE CONORETE	(X.#) MATERIAL KEYNOTE/CALLOUT
CPT	- CARPET	I.D.	- INSIDE DIAMETER	RD	- ROOF DRAIN		BRICK OR	WATERIAL REYNUTE/CALLOUT
CTR	- CENTER	INFO	- INFORMATION	REF	- REFRIGERATOR		FACING MASONRY	
DET	- DETAIL	INSUL	- INSULATION/INSULATING	REINF.	- REINFORCEMENT/REINFORCED		RIGID	X.# WINDOW CALLOUT
DF	- DRINKING FOUNTAIN	INT	- INTERIOR	REQ	- REQUIRED/REQUIREMENT		INSULATION	<b>\</b>
DIA	- DIAMETER	INV	- INVERT	RM	- ROOM			(X.#) DOOR NUMBER
DIM	- DIMENSION	JAN.	- JANITOR	RO	- ROUGH OPENING		BATT INSULATION	DOOK NOWBER
DO	- DOOR OPENING	JST	- JOIST	R.O.D.	- ROOF OVERFLOW DRAIN		INSULATION	KITCHEN ROOM NUMBER
DS	- DOWNSPOUT	JST BRG	- JOIST BEARING	RTU	- ROOF TOP UNIT		GYPSUM BOARD	RICHEN ROOM NUMBER
DW	- DISH WASHER	JT	- JOINT	S/S	- SLOP/SERVICE SINK		OR DRYWALL	

SIM - SIMILAR

SQ - SQUARE

ST - SUITE

SPEC - SPECIFICATION(S)

S. STL. - STAINLESS STEEL

CONCRETE

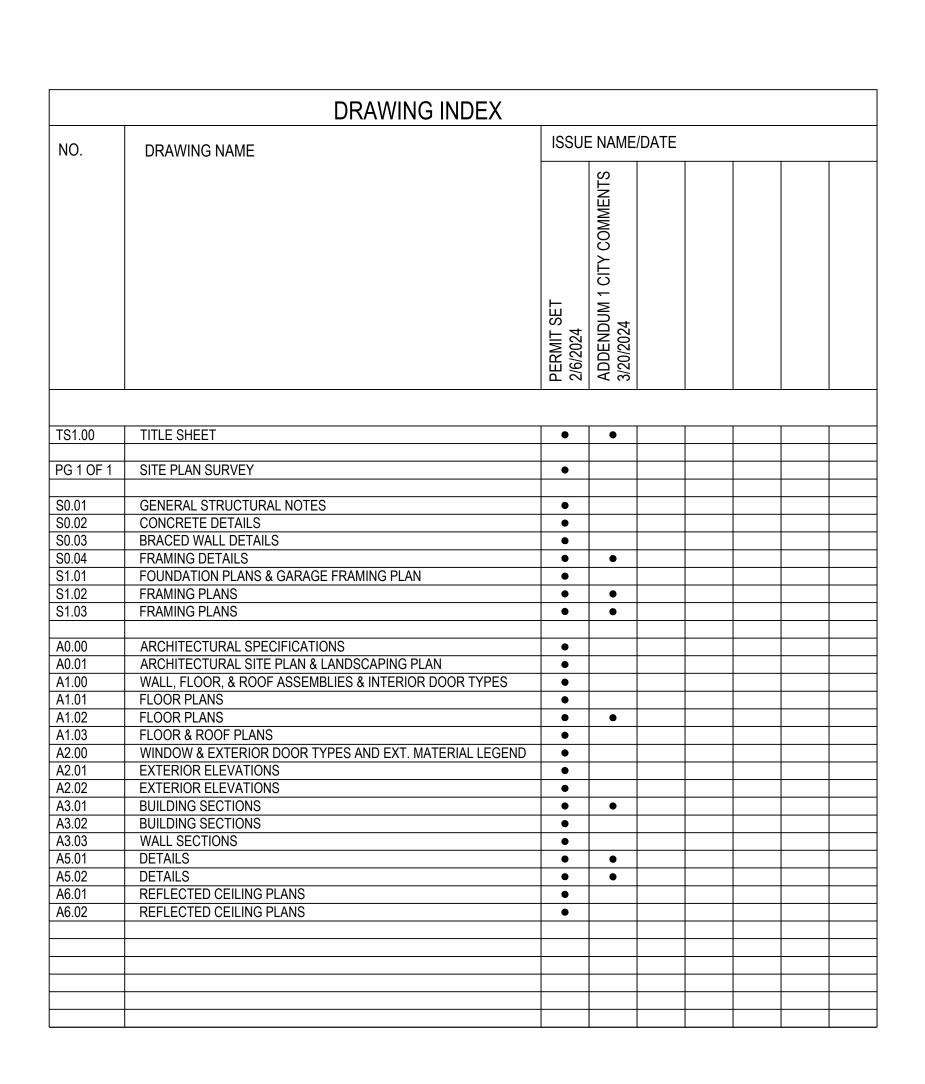
BLOWN

METAL

LARGE SCALE

INSULATION

NOTE: RENDERINGS SHOWN FOR PRESENTATION PURPOSES ONLY. REFER TO TECHNICAL DRAWINGS.



LEGEND INDICATIONS


KEY NOTE

#\ REVISION





Stamp





Revisions

City Comments 3/20/24

2101 West 18th Street

Cleveland, Ohio 44113



Original Submission Date
Submission
Progress
Design Review
Lot Split
Planning
Planning
Schematic Design
Schematic Design
Building Permit
Bidding
Construction

 Current Date
 2/6/24

 Drawn By
 HMN

 Checked By
 WMH

 Job Number
 23004

 Sheet

TITLE SHEET

Discipline & Number

TS1.00

City of Cleveland Survey Records (CSR)

©2023 by The Riverstone Company. This product style and format is protected by copyright laws and all rights are reserved. The use of this style and format is strictly prohibited without written consent/permission of The Riverstone Compan

G.E. Hartnell's 1885 Survey of Bradford & Carter's Estate, Revised and Extended 1899 & 1921, City of Cleveland Survey Record UN—228 ("MAP")

City of Cleveland Survey Department Observations for West 19th Place, March 25, 2014. (City)

2101 WEST 18TH STREET CITY OF CLEVELAND, OHIO

Situated in the City of Cleveland, County of Cuyahoga and State of Ohio and known as being all of Parcel "K" in the Plat of Consolidation of part of the Original Brooklyn Township Lot No. 70, as shown by the plat recorded in

The centerline of West 18th Street as North 00°00'16" East in the Dedication Map of Smith Court S.W. Opening as shown on the plat recorded in Volume 190, Pages 61 of

LAND SURVEYING - ENGINEERING - DESIGN 3800 LAKESIDE AVENUE - SUITE 100 CLEVELAND - OHIO - 44114 PHONE: (216) 491-2000 FAX: (216) 491-9640 WWW.RIVERSTONESURVEY.COM

2023-381, PAGE 1 OF 1

### **General Notes**

18'-4" MASONRY

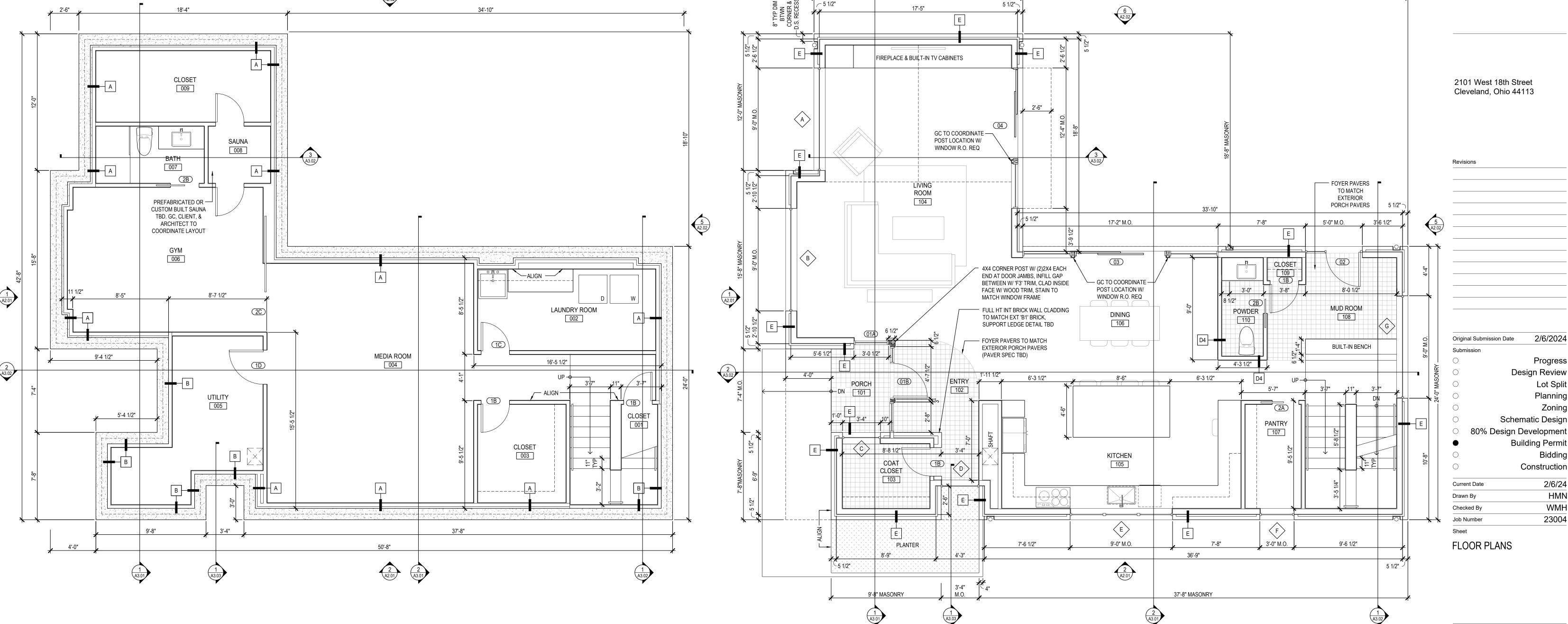
- A. ALL EXTERIOR WALLS ARE DIMENSIONED TO FACE OF 1/2" SHEATHING OR FOUNDATION WALL UNLESS NOTED OTHERWISE. ALL INTERIOR WALLS ARE DIMENSIONED TO FACE OF STUD OR INTERIOR FACE OF FOUNDATION WALL UNLESS NOTED OTHERWISE. WINDOW AND DOOR OPENINGS ARE DIMENSIONED TO CENTER LINE UNLESS NOTED OTHERWISE. DIMENSION STRINGS "FOF" OR "CLEAR" INDICATES THAT THE DIM. IS TAKEN TO THE FACE OF FINISH AT THAT LOCATION.
- B. PROJECT SHALL MEET ALL ENTERPRISE GREEN COMMUNITY REQUIREMENTS FOR TAX ABATEMENT. THE GENERAL CONTRACTOR IS RESPONSIBLE FOR COORDINATING COMPLIANCE WITH MANDATORY CRITERIA AND THE MINIMUM NUMBER OF OPTIONAL POINTS APPLICABLE TO THE CONSTRUCTION/PROJECT TYPE. THE GENERAL CONTRACTOR IS RESPONSIBLE FOR INITIATING AND COMPLETING THE CERTIFICATION PROCESS & FOR ENSURING INSULATION, WINDOWS/DOORS, MEP SYSTEMS, FINISHES, FIXTURES, APPLIANCES, ETC. SPECIFICATIONS & INSTALLATION MEET CRITERIA.
- C. PROVIDE 1/2" (MINIMUM) GYPSUM WALLBOARD ON WALLS, UNLESS NOTED OTHERWISE (SEE WALL TYPES FOR SPECIFICATIONS). PROVIDE MOISTURE RESISTANT GYPSUM BOARD ON ALL BATHROOM AND POWDER ROOMS WALLS EXCEPT WHERE KERDI OR OTHER WATERPROOF MATERIAL IS USED (AT SHOWER & TUB SURROUNDS).
- D. VERIFY REQUIRED ADEQUATE CLEARANCES FOR FURNACE & WATER HEATER INSTALLATION WITH MECHANICAL EQUIPMENT SUPPLIER'S SPECIFICATIONS BEFORE LOCATING UTILITY ROOM WALLS & DOORS.
- SHALL BE ENERGY STAR RATED U.N.O. F. VERIFY ROUGH-IN DIMENSIONS FOR ALL APPLIANCES & PLUMBING FIXTURES PRIOR TO
- FRAMING PARTITIONS, ORDERING CABINETRY OR FABRICATING MILLWORK. G. PROVIDE 2x BLOCKING AT EXTERIOR WALLS FOR ALL SHEATHING OR GYPSUM

E. ALL PLUMBING FIXTURES SHALL BE 'WATERSENSE' LABELED U.N.O. ALL APPLIANCES

- WALLBOARD JOINTS THAT ARE NOT LOCATED AT A STUD. H. PROVIDE "IC RATED" LIGHT FIXTURES IN INSULATED CEILING SPACES. PROVIDE
- SEALED J-BOXES FOR ALL LIGHT FIXTURES IN FIRE RATED ASSEMBLIES OR IN INSULATED, NON-VENTED ROOF SPACES.
- I. PROVIDE WALL, HINGE, OR FLOOR STOPS ON ALL DOORS. PROVIDE LEVER HARDWARE, FOR ALL USER PASSAGE DOORS TYP.
- J. SMOKE ALARMS SHALL BE ON EVERY LEVEL, IN EVERY BEDROOM AND OUTSIDE THE VICINITY OF EVERY BEDROOM. CARBON MONOXIDE ALARMS SHALL BE ON EVERY LEVEL (EACH SIDE OF FIRE WALL & IN EACH UNIT) AND NEAR FURNACE. ALARMS SHALL BE HARDWIRED AND INTERCONNECTED.

- K. DOWNSPOUTS SHALL CONNECT TO STORM SEWER SYSTEM.
- L. ALL BATHROOMS SHALL HAVE EXHAUST FANS. SEE RCP LEGEND FOR SPECIFICATION. NO FLEX DUCT ALLOWED. PROVIDE RIGID METAL DUCTWORK FOR BATH FANS, STOVE HOODS, & LAUNDRY EXHAUST.
- M. ALL STAIRWAYS SHALL BE PROVIDED WITH A MEANS TO ILLUMINATE STAIRS WITH AN ARTIFICIAL LIGHT SOURCE LOCATED WITHIN THE IMMEDIATE VICINITY OF THE
- N. GUARDS SHALL BE PROVIDED AT ALL OPEN SIDED WALKING SURFACES LOCATED MORE THAN 30" ABOVE GRADE. GUARDS SHALL BE A MINIMUM 36" HIGH MEASURED VERTICALLY AND OPENINGS SHALL NOT ALLOW THE PASSAGE OF A 4" DIAMETER SPHERE. ALL GUARDS SHALL BE POSITIVELY ANCHORED TO THE PRIMARY STRUCTURE TO RESIST BOTH VERTICAL AND HORIZONTAL FORCES, OR SHALL BE DESIGNED TO BE SELF SUPPORTING. GUARD RAILS AND HANDRAILS SHALL BE REQUIRED TO RESIST A LINEAR LOAD OF 50 PLF & A CONCENTRATED LOAD OF 200
- O. HANDRAILS SHALL BE PROVIDED @ MIN ONE SIDE OF STAIR. HANDRAILS AT STAIRS SHALL BE 34"-38" ABOVE THE SLOPED PLANE ADJOINING TREAD NOSINGS. ALL HANDRAILS SHALL BE RETURNED TO A WALL/GUARD/OR WALKING SURFACE. HANDRAILS (EXCEPT IN DWELLING UNITS) SHALL EXTEND 12" MIN. HORIZONTALLY BEYOND THE TOP RISER AND SHALL CONTINUE TO SLOPE FOR THE DEPTH OF ONE TREAD BEYOND THE BOTTOM RISER (NOT REQUIRED IN EXIST BLDGS WHERE FULL EXTENSIONS WOULD BE HAZARDOUS).
- P. NEW STAIR RISERS SHALL NOT BE MORE THAN 8"; NEW TREAD DEPTH SHALL NOT BE LESS THAN 10". NOSINGS HALL HAVE A CURVATURE OR BEVEL NOT LESS THAN 1/16" AND NOT GREATER THAN 9/16" INCH FROM THE FURTHEST PROJECTION OF THE TREAD. RISERS SHALL BE SOLID AND VERT. OR SLOPED UNDER THE TREAD ABV FROM THE UNDERSIDE OF THE NOSING NOT MORE THAN 30 DEG. FROM THE VERTICAL. NOSINGS SHALL UNIFORM & NOT PROJECT MORE THAT 1 1/4" BEYOND TREAD BELOW.
- Q. AIR SEALING OF WALL PLATES, DOORS, WINDOWS, PENETRATIONS ETC. TO MEET ENTERPRISE GREEN COMMUNITIES/ ENERGY STAR NEW HOMES PROGRAM CRITERIA.
- R. PROVIDE GFCI ELECTRICAL OUTLETS AT KITCHEN COUNTERS, IN BATHROOMS, AND AT ANY OTHER LOCATION REQUIRED BY CODE.

33'-10" MASONRY




-Basement Floor Plan Scale: 1/4" = 1'-0" North ^

2 - 1st Floor Plan
Scale: 1/4" = 1'-0" North ^

812 Huron Road East, Suite 305 Cleveland, Ohio 44115 216.600.9028 hortonharper.com

Stamp



2101 West 18th Street Cleveland, Ohio 44113

2/6/2024

Progress Design Review Lot Split Planning Zoning Schematic Design

**Building Permit** 

23004

Bidding Construction 2/6/24 HMN WMH

FLOOR PLANS

Discipline & Number

### **General Notes**

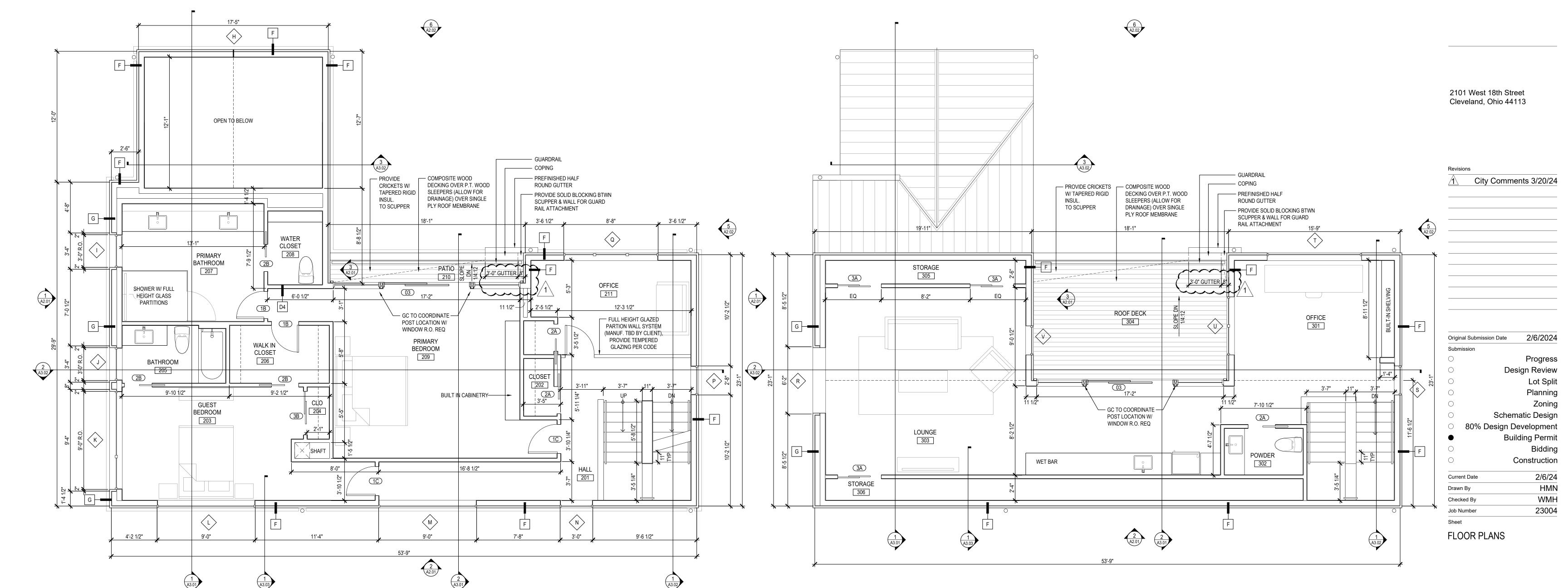
- A. ALL EXTERIOR WALLS ARE DIMENSIONED TO FACE OF 1/2" SHEATHING OR FOUNDATION WALL UNLESS NOTED OTHERWISE. ALL INTERIOR WALLS ARE DIMENSIONED TO FACE OF STUD OR INTERIOR FACE OF FOUNDATION WALL UNLESS NOTED OTHERWISE. WINDOW AND DOOR OPENINGS ARE DIMENSIONED TO CENTER LINE UNLESS NOTED OTHERWISE. DIMENSION STRINGS "FOF" OR "CLEAR" INDICATES THAT THE DIM. IS TAKEN TO THE FACE OF FINISH AT THAT LOCATION.
- B. PROJECT SHALL MEET ALL ENTERPRISE GREEN COMMUNITY REQUIREMENTS FOR TAX ABATEMENT. THE GENERAL CONTRACTOR IS RESPONSIBLE FOR COORDINATING COMPLIANCE WITH MANDATORY CRITERIA AND THE MINIMUM NUMBER OF OPTIONAL POINTS APPLICABLE TO THE CONSTRUCTION/PROJECT TYPE. THE GENERAL CONTRACTOR IS RESPONSIBLE FOR INITIATING AND COMPLETING THE CERTIFICATION PROCESS & FOR ENSURING INSULATION, WINDOWS/DOORS, MEP SYSTEMS, FINISHES, FIXTURES, APPLIANCES, ETC. SPECIFICATIONS & INSTALLATION MEET CRITERIA.
- C. PROVIDE 1/2" (MINIMUM) GYPSUM WALLBOARD ON WALLS, UNLESS NOTED OTHERWISE (SEE WALL TYPES FOR SPECIFICATIONS). PROVIDE MOISTURE RESISTANT GYPSUM BOARD ON ALL BATHROOM AND POWDER ROOMS WALLS EXCEPT WHERE KERDI OR OTHER WATERPROOF MATERIAL IS USED (AT SHOWER & TUB SURROUNDS).
- D. VERIFY REQUIRED ADEQUATE CLEARANCES FOR FURNACE & WATER HEATER INSTALLATION WITH MECHANICAL EQUIPMENT SUPPLIER'S SPECIFICATIONS BEFORE LOCATING UTILITY ROOM WALLS & DOORS.
- SHALL BE ENERGY STAR RATED U.N.O.

  F. VERIFY ROUGH-IN DIMENSIONS FOR ALL APPLIANCES & PLUMBING FIXTURES PRIOR TO
- FRAMING PARTITIONS, ORDERING CABINETRY OR FABRICATING MILLWORK.

E. ALL PLUMBING FIXTURES SHALL BE 'WATERSENSE' LABELED U.N.O. ALL APPLIANCES

- G. PROVIDE 2x BLOCKING AT EXTERIOR WALLS FOR ALL SHEATHING OR GYPSUM WALLBOARD JOINTS THAT ARE NOT LOCATED AT A STUD.
- H. PROVIDE "IC RATED" LIGHT FIXTURES IN INSULATED CEILING SPACES. PROVIDE SEALED J-BOXES FOR ALL LIGHT FIXTURES IN FIRE RATED ASSEMBLIES OR IN INSULATED, NON-VENTED ROOF SPACES.
- I. PROVIDE WALL, HINGE, OR FLOOR STOPS ON ALL DOORS. PROVIDE LEVER HARDWARE, FOR ALL USER PASSAGE DOORS TYP.
- J. SMOKE ALARMS SHALL BE ON EVERY LEVEL, IN EVERY BEDROOM AND OUTSIDE THE VICINITY OF EVERY BEDROOM. CARBON MONOXIDE ALARMS SHALL BE ON EVERY LEVEL (EACH SIDE OF FIRE WALL & IN EACH UNIT) AND NEAR FURNACE. ALARMS SHALL BE HARDWIRED AND INTERCONNECTED.

- K. DOWNSPOUTS SHALL CONNECT TO STORM SEWER SYSTEM.
- L. ALL BATHROOMS SHALL HAVE EXHAUST FANS. SEE RCP LEGEND FOR SPECIFICATION. NO FLEX DUCT ALLOWED. PROVIDE RIGID METAL DUCTWORK FOR BATH FANS, STOVE HOODS, & LAUNDRY EXHAUST.
- M. ALL STAIRWAYS SHALL BE PROVIDED WITH A MEANS TO ILLUMINATE STAIRS WITH AN ARTIFICIAL LIGHT SOURCE LOCATED WITHIN THE IMMEDIATE VICINITY OF THE
- N. GUARDS SHALL BE PROVIDED AT ALL OPEN SIDED WALKING SURFACES LOCATED MORE THAN 30" ABOVE GRADE. GUARDS SHALL BE A MINIMUM 36" HIGH MEASURED VERTICALLY AND OPENINGS SHALL NOT ALLOW THE PASSAGE OF A 4" DIAMETER SPHERE. ALL GUARDS SHALL BE POSITIVELY ANCHORED TO THE PRIMARY STRUCTURE TO RESIST BOTH VERTICAL AND HORIZONTAL FORCES, OR SHALL BE DESIGNED TO BE SELF SUPPORTING. GUARD RAILS AND HANDRAILS SHALL BE REQUIRED TO RESIST A LINEAR LOAD OF 50 PLF & A CONCENTRATED LOAD OF 200 LBS/SF.
- O. HANDRAILS SHALL BE PROVIDED @ MIN ONE SIDE OF STAIR. HANDRAILS AT STAIRS SHALL BE 34"-38" ABOVE THE SLOPED PLANE ADJOINING TREAD NOSINGS. ALL HANDRAILS SHALL BE RETURNED TO A WALL/GUARD/OR WALKING SURFACE. HANDRAILS (EXCEPT IN DWELLING UNITS) SHALL EXTEND 12" MIN. HORIZONTALLY BEYOND THE TOP RISER AND SHALL CONTINUE TO SLOPE FOR THE DEPTH OF ONE TREAD BEYOND THE BOTTOM RISER (NOT REQUIRED IN EXIST BLDGS WHERE FULL EXTENSIONS WOULD BE HAZARDOUS).
- P. NEW STAIR RISERS SHALL NOT BE MORE THAN 8"; NEW TREAD DEPTH SHALL NOT BE LESS THAN 10". NOSINGS HALL HAVE A CURVATURE OR BEVEL NOT LESS THAN 1/16" AND NOT GREATER THAN 9/16" INCH FROM THE FURTHEST PROJECTION OF THE TREAD. RISERS SHALL BE SOLID AND VERT. OR SLOPED UNDER THE TREAD ABV FROM THE UNDERSIDE OF THE NOSING NOT MORE THAN 30 DEG. FROM THE VERTICAL. NOSINGS SHALL UNIFORM & NOT PROJECT MORE THAT 1 1/4" BEYOND TREAD BELOW.
- Q. AIR SEALING OF WALL PLATES, DOORS, WINDOWS, PENETRATIONS ETC. TO MEET ENTERPRISE GREEN COMMUNITIES/ ENERGY STAR NEW HOMES PROGRAM CRITERIA.
- R. PROVIDE GFCI ELECTRICAL OUTLETS AT KITCHEN COUNTERS, IN BATHROOMS, AND AT ANY OTHER LOCATION REQUIRED BY CODE.



1 - Second Floor Plan
Scale: 1/4" = 1'-0" North ^

2 - Third Floor Plan

Scale: 1/4" = 1'-0" North ^

Discipline & Number

812 Huron Road East, Suite 305

WESTLEIGH M:

HARPER

1516355

Cleveland, Ohio 44115

216.600.9028

Stamp

hortonharper.com

A1.02